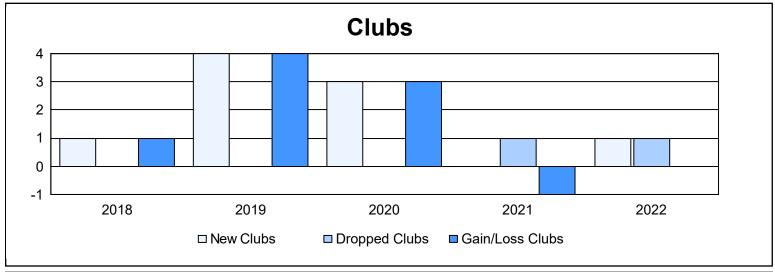
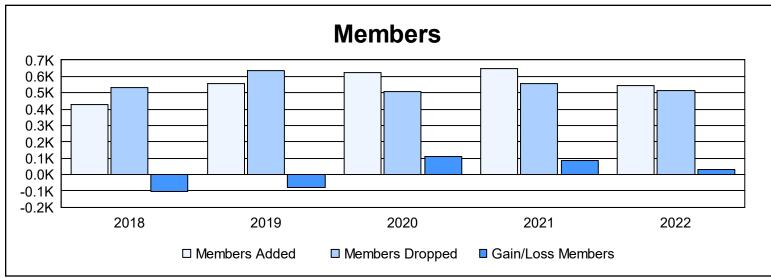
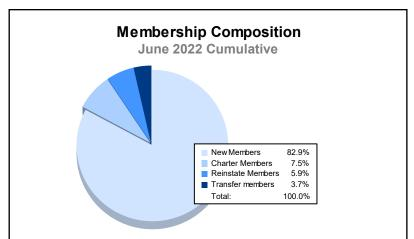
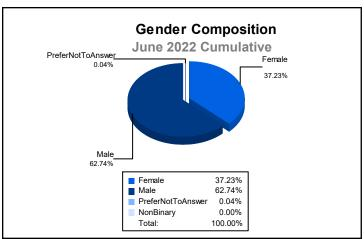
District 300 G1 As of June 2022 Cumulative

Year	New Clubs	Dropped Clubs	Gain/ Loss Clubs	New Members	Charter Members	Reinstate Members	Transfer Members	Total Member Added	Total Members Dropped	Gain/ Loss Members
2017-2018	1	0	1	352	47	24	3	426	531	-105
2018-2019	4	0	4	378	135	30	15	558	634	-76
2019-2020	3	0	3	450	108	48	15	621	510	111
2020-2021	0	1	-1	590	5	41	11	647	559	88
2021-2022	1	1	0	451	41	32	20	544	511	33
Average	2	0	1	444	67	35	13	559	549	10









MBR0065 Page 2 of 2 3/8/2023 9:26:31AM